

Multimodal signal analysis in medical applications

Tapio Seppänen

Professor of biomedical engineering

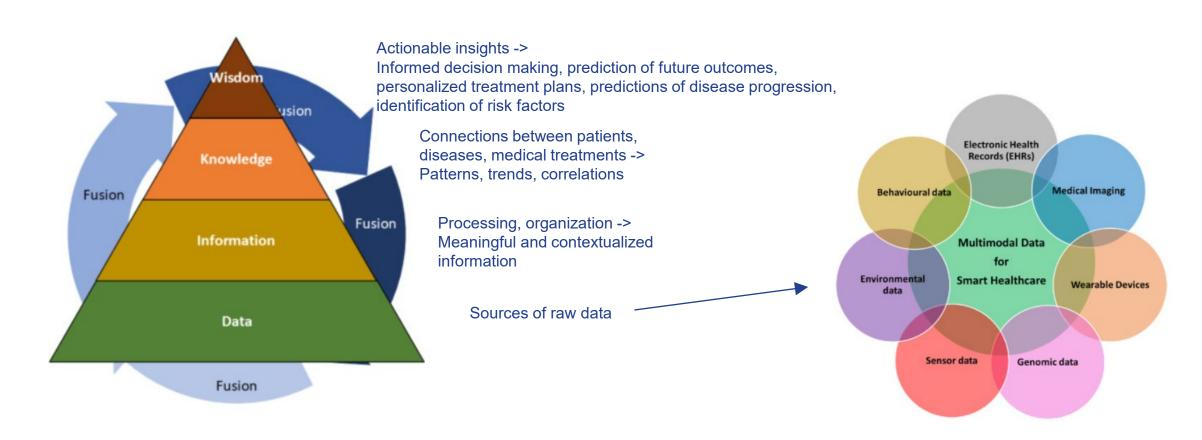
Center for Machine Vision and Signal Analysis

University of Oulu

Multimodality in healthcare systems

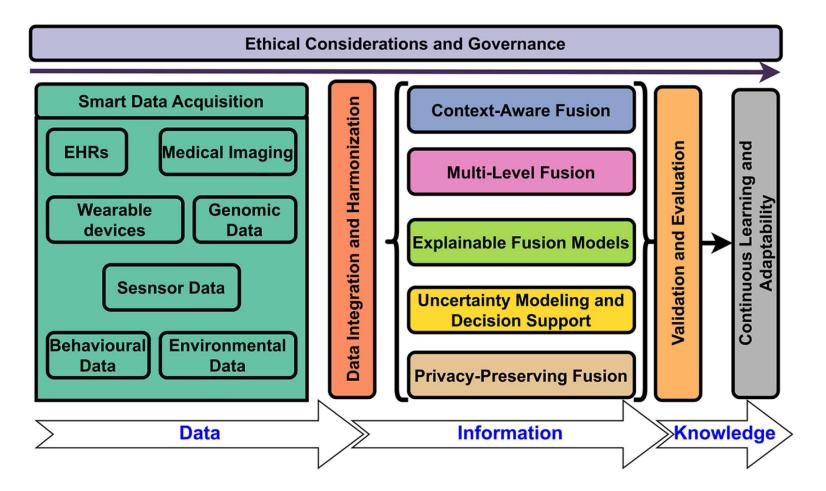
- Multimodality in healthcare systems refers to the utilization of different data types with different representational modes
- As medical and health data become increasingly diverse, integrating multiple modalities can offer several advantages:
- Enhanced Accuracy: Combining information from various sources allows for more accurate information extraction and inference
- Reduced Bias: Multimodal approaches help mitigate bias by considering multiple perspectives
- Holistic Representation: By integrating multimodal data, healthcare systems create a holistic representation of physical, medical, or societal processes. This comprehensive view enables better decision-making, diagnosis, and treatment planning

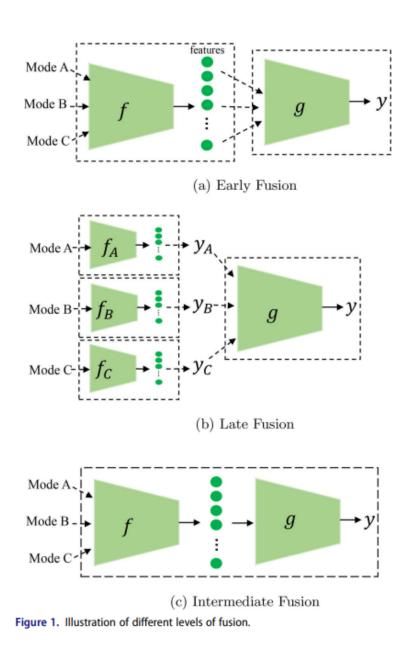
Various data modalities in healthcare



https://doi.org/10.1016/j.inffus.2023.102040

Generic framework of multimodal analysis and fusion

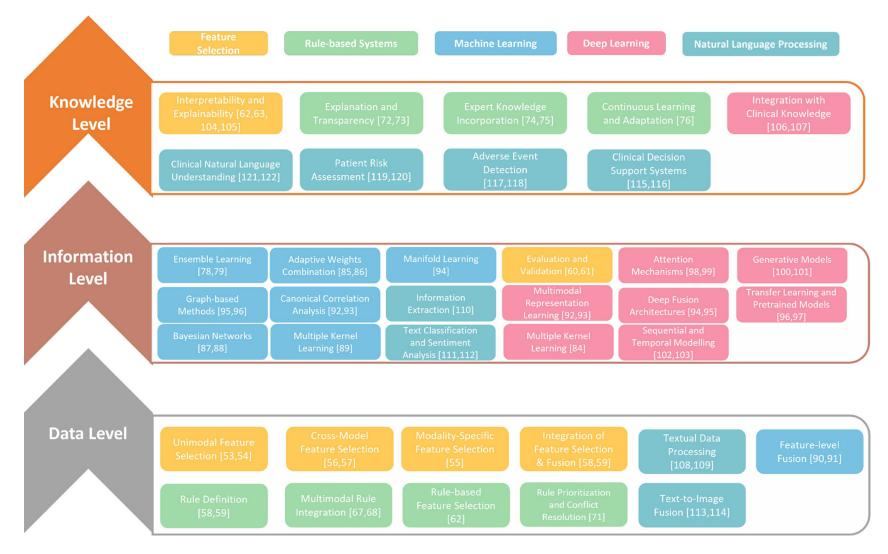




Multimodal fusion

- The process of integrating information from various input modalities and combining them into a complete command
- One type of grouping of available methods:
- Decomposition-based methods: tensor analysis, factor analysis, generalized PCA etc, regularization
- Neural networks esp. deep learning
- Hybrid models: integrating domain knowledge (theoretical models) and data

Another grouping of multimodal fusion techniques



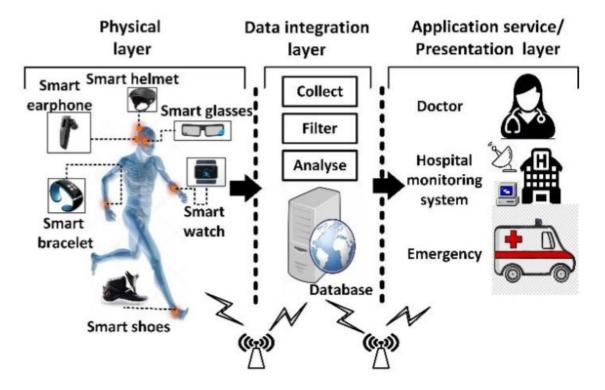
https://doi.org/10.1016/j.inffus.2023.102040

Examples of applications

Modalities	Article	Overview
Images, time series, and tabular	[11]	Prediction of Alzheimer's disease based on magnetic resonance imaging and positron emission tomography (images) that are performed multiple times on one patient within specified periods of time (time series). Patient demographics and genetic data are also taken into account (tabular).
Audio, video, and event streams	[12]	Behavioral analysis and emotion and stress prediction. Analyzed data consist of 45-min recordings of students during the final exam period. They are recorded with the use of cameras (video), thermal physiological measurements of the heart, breathing rates (event streams), and lapel microphones (audio).
Text and images	[13]	Question answering based on images containing some textual data.
Images, text, and graphs	[14,15,16]	Outfit/movie recommender systems. Movies are recommended based on plot (text), poster (image), liked and disliked movies, and cast (graphs). Outfits are chosen based on product features in images and text descriptions.

University of Oulu

Internet of Medical Things: wearable devices for collecting health data



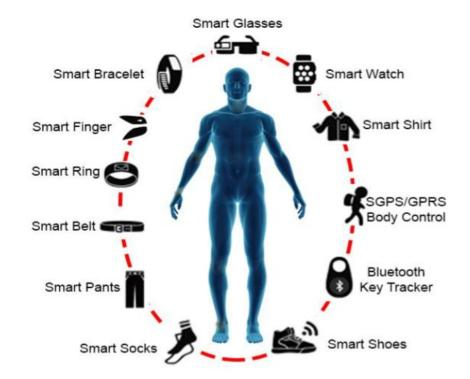
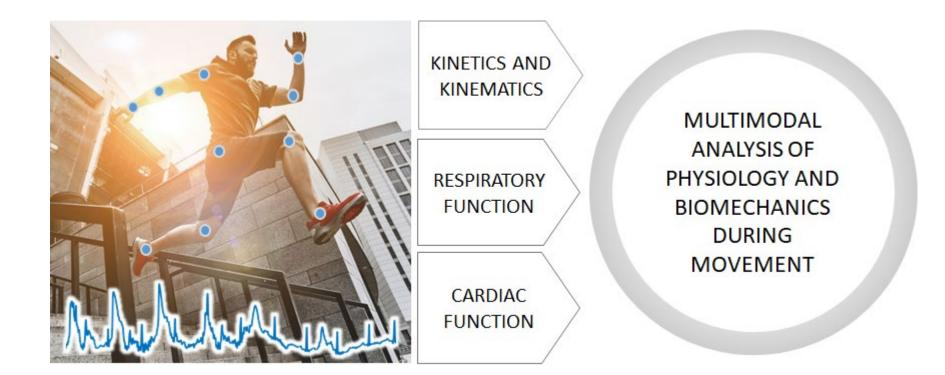


Figure 2. General architecture of IOMT systems.

Multimodal analysis of physiology during movement: motion sensors, ECG, respiration



Multimodal affective computing: emotion recognition: facial expressions, voice, EEG, ECG

Positive

emotions

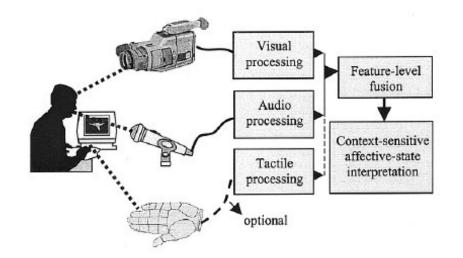
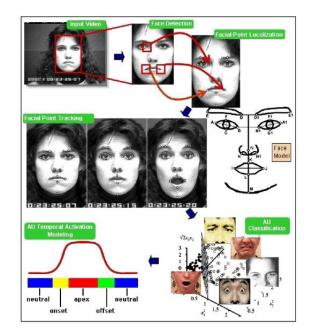


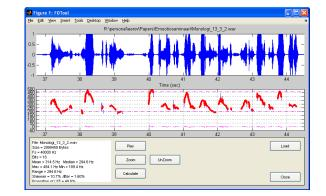
Fig. 1. Architecture of an "ideal" automatic analyzer of human affective feedback.

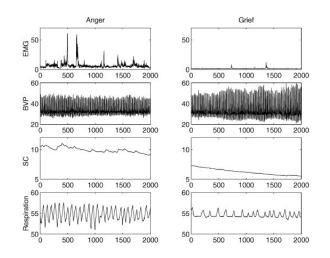
- Assessment of psychosis and schizophrenia
- Assessment of depression and stress
- Monitoring effect of treatment
- Outpatient health monitoring



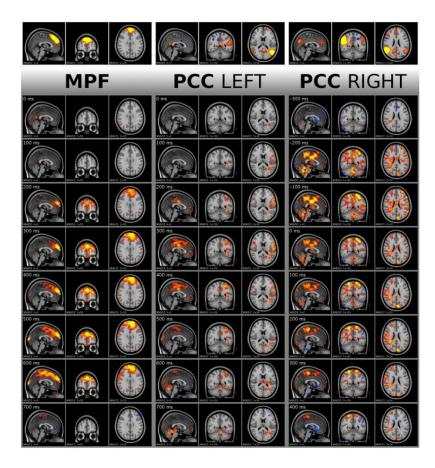
Negative

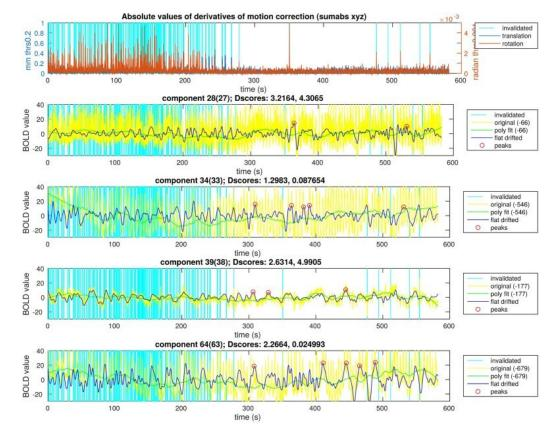
emotions





Detecting neural avalances in the brain in epilepsy: MREG imaging, multichannel EEG





Cardiac data analytics: heart beat from ECG and video camera

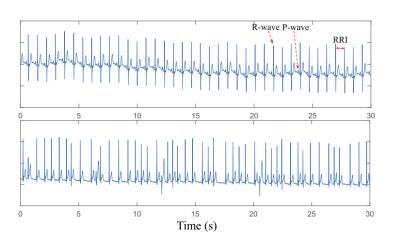
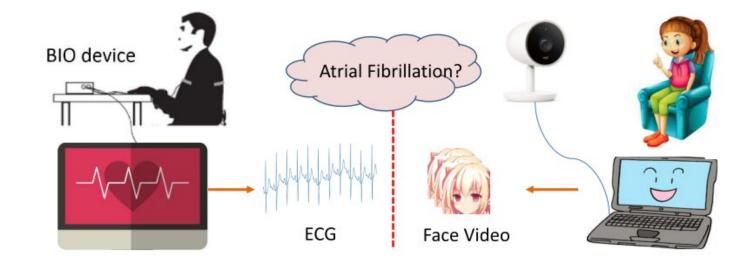
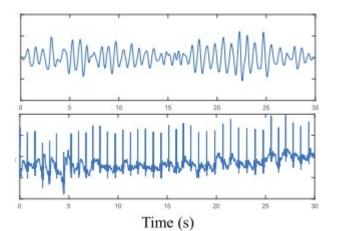


Fig. 2. ECG signals for a healthy individual (top) and an AF patient (bottom) respectively. The irregularity of beat-to-beat variability occurs in the ECG signal of AF patient.

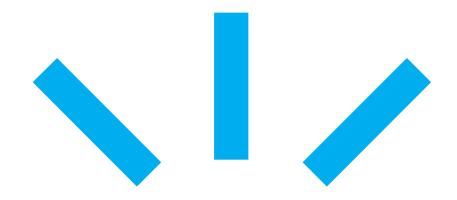






Future directions and challenges

- Predictive / Preventive / Personalized / Participatory healthcare
- Reliability of data analysis in every-day situations
- Context drifting
- Explanatory / interpretable Al
- Missing modalities (imputation techniques)
- Discordance / noncommensurability issues between modalities
- Measurement noise, data quality issues
- Varying confidence levels of modalities
- Multimodal data collection, data augmentation, labeling challenges
- Privacy and security, availability of data sources for modeling and analytics
- Wearable sensor issues: battery life, computational capacity, memory, data transfer, calibration, body-area networking, ...



Thank you for your attention!

E-mail: tapio.seppanen@oulu.fi